

# eConnect – short manual for partners

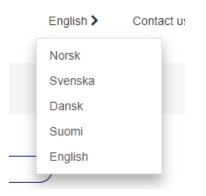
# Log in and get started

- Visit onitio.com/serviceportal and select the country you want to access. If you have contracts in several countries, you can choose any of the countries.
- Log in with your email address and password provided to you by Onitio/use the "forgotten password" function.

It is important that you change your password at first log in.

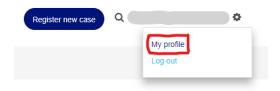
Logon	Register user	Register new case				
21	ser name/password ecurity code to log	* ·				
eMail/act	ivity number					
Password	Password/Security code					
Forgotten password?						
Logon	Cancel					

• You can change the display language in top of the page.



# Your profile in eConnect

• You can update your user information in 'My profile', including changing your password.



### How to create a case/activity

- Click 'Register new case'. To find your available services press "Search".
- If you have several contracts, you can select which one under "Contract".

Search for equipment				
Contract			Product	
Customer no.	Type in customer number, digits only		Product name	
Customer name			Brand	
Additional info			Serial number	
Customer address	From To		Serial number customer	
Zip code			Customer city	
			Clear all fields	Search

• Select the service you want to use by clicking on the name of the product description. You can view further details by expanding details.

Details	Product description	Serial number	Service code	Response code
<u>^</u>	NORGE Serviceavlale 4900-E85-1 - KASSE PC	123	MC1A all Incl	RD049 NBD before 12, Swap over night 08-16
Brand div	Customer 270813 3 385 SA TIEN 19 170 OSLO	Serial number ILSETT 2704KA01	r customer	
~	NORGE Serviceavtale 4900-E85-1 - KASSE PC	456	MC1A , all incl	RD049 NBD before 12, Swap over night 08-16
~	NORGE Serviceavtale 4900-E85-1 - KASSE PC	789	MC1A , all Incl	RD049 NBD before 12, Swap over night 08-16
~	NORGE Serviceavtale 4900-E85-1 - KASSE PC	101112	MC1A , all incl	RD049 NBD before 12, Swap over night 08-16

- In the next view fill in all the fields marked with \* before clicking Complete
  Problem description: enter as much information as you have on the case, the clearer description of the problem the better.
- You can add attachment by clicking 'Attachments' and 'Add attachment'.
- You can add new comments by clicking "Show/Add comments", these will be visible by Onitio dispatch as a "partner update".
- After clicking Complete you will receive a summary including our reference number for the registered activity on e-mail and on screen.
   If you are missing this and want to have it please contact customer service center (you find the contact information on the top of the page).

### Overview of all your cases/activities

• If searching for a specific case number or reference number, you can enter it in the quick search field:

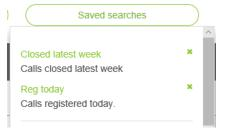
English >	Contact us >	Register new case	¢
		Q Search here	

#### You can also:

View your available cases from 'My existing cases', and from there you can click "Advanced search" to fill in criterias to search for specific cases.

Sort options	Export to Excel	Saved s	earches				
Customer							
Company / Name			Customer phone				
ZipCode	From	70	City				
Address							
Product information							
Product			Brand				
Serial number			Customer serial				
References	References						
Customer reference			Warranty reference				
Invoice reference			Special reference				
Various							
Activity	Type in activity number, digits o	only	Status	Open 🕶			
Date	AI 🕶		Period	AI			
Contract	UH904511 - PayEx SE (se) •		Workflow step name	AI 🕶			
	Search						

You can export your results to Excel, and also save searches, for future use.



## Stock inventory

If you are a stock inventory user, you will have access to "Stock inventory". Here you can monitor your consignment inventory with Onitio.

You can search for part number and part name to find a specific part, or you can view predefined lists.

Stock inventory									
Number	Number		Brand		COOP				
Name	me		Stock [3209J], Consigned		[3209J], Consigned	d Stock Diverse MAIN (SE)			
					Clear			Search	
Details	Number		Name			Stock		Available	Total
~	A30-0BF-A5-	SB-CP	Pax A30			3209J - Cons Diverse MAII		32	32

You can also click to view details.

	Details	Number	Name	Stock	Available	Total
•	<b>→</b> ^	A30-0BF-A5-SB-CP	Pax A30	3209J - Consigned Stock Diverse MAIN (se)	32	32
	Number	Substitute part			rand	I